# MABA-009807-CF4010



4:1 RF Transformer 0.05 - 3.072 MHz

M/A-COM Products Rev. V1

#### **Features**

- Surface Mount
- 4:1 Impedance
- CT on Secondary
- 50 Ohm
- · RoHS compliant, lead free
- RoHS version of ETM4-1T-2

## Description

M/A-COM's MABA-009807-CF4010 is a 4:1 RF Transformer in a low cost surface mount package. Ideally suited for high volume CATV application.



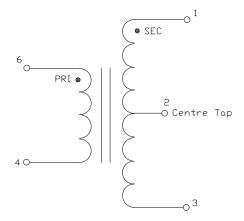
## **Pin Configuration**

Function	Pin Number		
Secondary Dot	1		
Secondary Centre Tap	2		
Secondary	3		
Primary	4		
Not Connected	5		
Primary Dot	6		

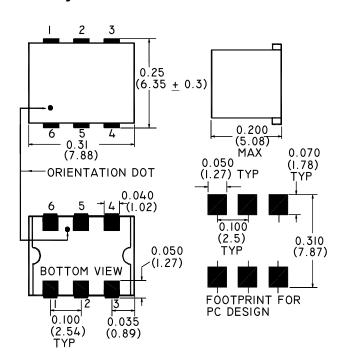
# **Ordering Information**

Part Number	Package
MABA-009807-CF4010	900 pieces per reel

#### **Schematic**



### Case Style SM-1



Dimensions are inches (millimeters)  $\pm 0.015$  (0.38) unless otherwise specified.

Note: Reference Application Note M513 for reel size information.

\* Restrictions on Hazardous Substances, European Union Directive 2002/95/EC.

ADVANCED: Data Sheets contain information regarding a product M/A-COM Technology Solutions is considering for development. Performance is based on target specifications, simulated results, and/or prototype measurements. Commitment to develop is not guaranteed.

PRELIMINARY: Data Sheets contain information regarding a product M/A-COM Technology Solutions has under development. Performance is based on engineering tests. Specifications are typical. Mechanical outline has been fixed. Engineering samples and/or test data may be available. Commitment to produce in volume is not quaranteed.

- North America Tel: 800.366.2266 Europe Tel: +353.21.244.6400
- India Tel: +91.80.4155721 China Tel: +86.21.2407.1588

  Visit www.macomtech.com for additional data sheets and product information.

# MABA-009807-CF4010



4:1 RF Transformer 0.05 - 3.072 MHz

M/A-COM Products Rev. V1

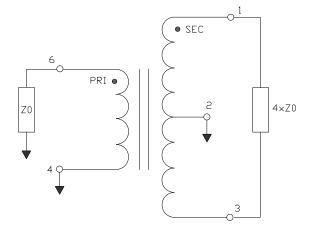
Electrical Specifications:  $T_A = 25$ °C, 0dBm,  $Z_0 = 50\Omega$ 

Parameter	Test Conditions	Units	Min.	Тур.	Max.
Frequency Range	.05 – 3.072 MHz				
Insertion Loss	.05 – 3.072 MHz	dB	_	-	1
Amplitude Balance	.05 – 3.072 MHz	dB	-	-	±0.1
Phase Balance	.05 – 3.072 MHz	0	_	I	±1
Input Return Loss	.05 – .20 MHz .20 - 3.072 MHz	dB dB	18 25	1	_

## **Recommended Maximum Ratings**

Parameter	Value		
RF Power	250mW		
DC Current	30mA		
Operating Temperature	-20°C to +85°C		
Storage Temperature	-55°C to +100°C		

## **Application Circuit**



<sup>•</sup> India Tel: +91.80.4155721 Visit www.macomtech.com for additional data sheets and product information.

<sup>•</sup> China Tel: +86.21.2407.1588

# MABA-009807-CF4010

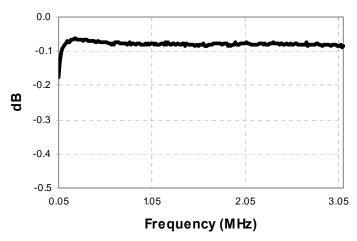


4:1 RF Transformer 0.05 - 3.072 MHz

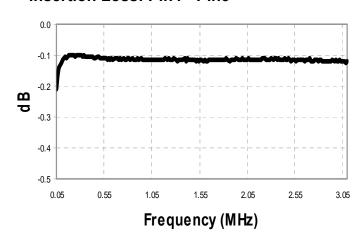
M/A-COM Products Rev. V1

Typical Performance Curves:  $T_A = 25^{\circ}C$ , 0dBm,  $Z_0 = 50\Omega$ 

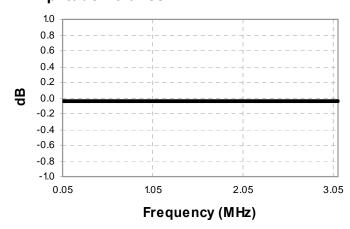
#### Insertion Loss: Pin4 - Pin1



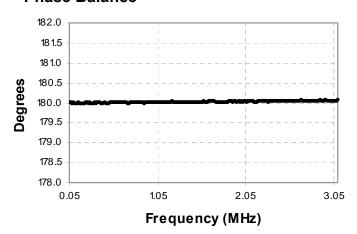
#### Insertion Loss: Pin4 - Pin3



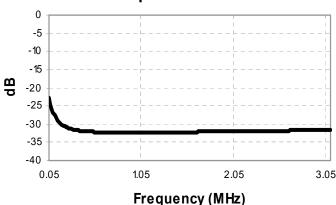
### **Amplitude Balance**



#### **Phase Balance**



### **Return Loss: Input**



• North America Tel: 800.366.2266

• Europe Tel: +353.21.244.6400

• India Tel: +91.80.4155721 Visit www.macomtech.com for additional data sheets and product information.

• China Tel: +86.21.2407.1588

**ADVANCED**: Data Sheets contain information regarding a product M/A-COM Technology Solutions is considering for development. Performance is based on target specifications, simulated results, and/or prototype measurements. Commitment to develop is not guaranteed. PRELIMINARY: Data Sheets contain information regarding a product M/A-COM Technology Solutions has under development. Performance is based on engineering tests. Specifications are typical. Mechanical outline has been fixed. Engineering samples and/or test data may be available. Commitment to produce in volume is not guaranteed.

M/A-COM Technology Solutions Inc. and its affiliates reserve the right to make changes to the product(s) or information contained herein without notice.